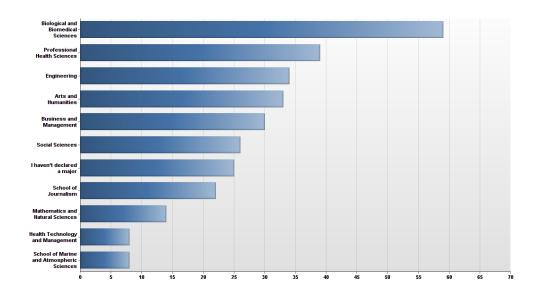
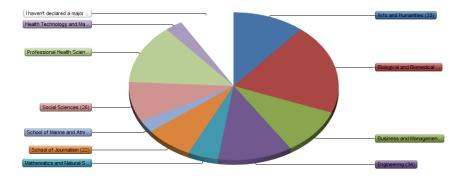
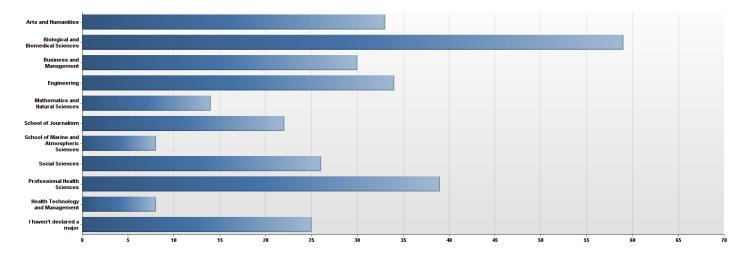


her
rth year transfer
nsfer
year
change student
nsfer
nsfer student
nsfer
shange Student
nsfer
nsfer
nsfer
nsfer
nsfer student
nsfer
nsfer student
nfer student
nsfer
nster

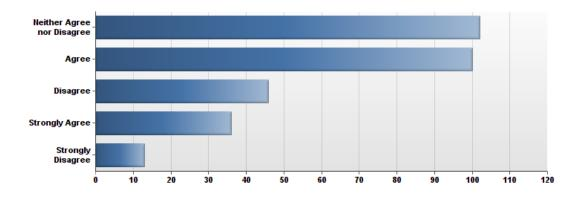






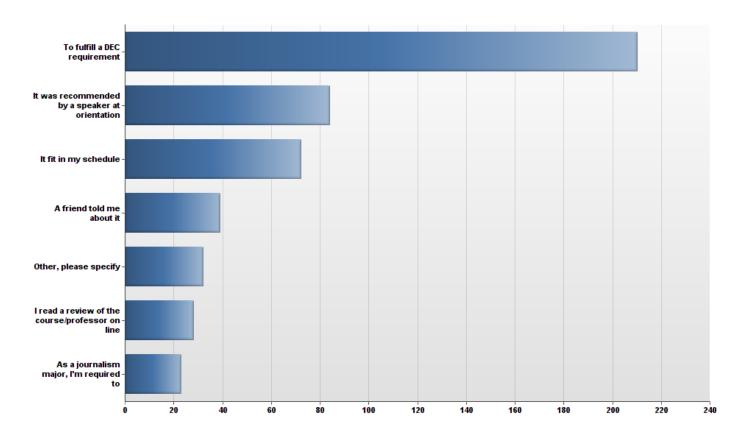
#	Answer Bar	Response	%
1	Arts and Humanities	33	11%
2	Biological and Biomedical Sciences	59	20%
3	Business and Management	30	10%
4	Engineering	34	11%
5	Mathematics and Natural Sciences	14	5%
6	School of Journalism	22	7%
7	School of Marine and Atmospheric Sciences	8	3%
8	Social Sciences	26	9%
9	Professional Health Sciences	39	13%
10	Health Technology and Management	8	3%
11	I haven't declared a major	25	8%

Total		298	
Statistic		Value	
Vin Value		1	
Min Value Antonia		11	
Mean		5.20	
Variance		10.82	
Standard Deviation		3.29	
Total Responses		298	



#	Answer	Bar	Response	%
1	Strongly Disagree	-	13	4%
2	Disagree		46	15%
3	Neither Agree nor Disagree		102	34%
4	Agree		100	34%
5	Strongly Agree		36	12%
	Total		297	
Statistic		Value		

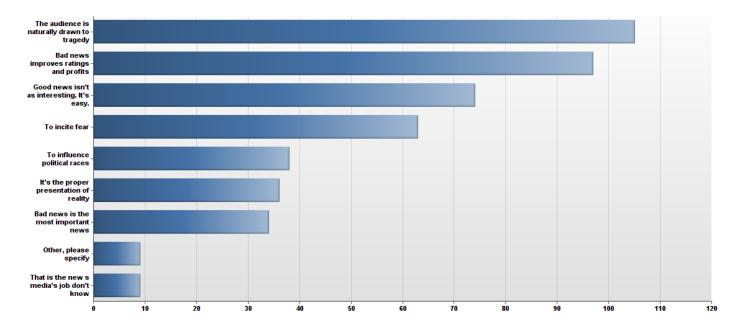
Oldifolio	Value
Min Value	1
Max Value	5
Mean	3.34
Variance	1.04
Standard Deviation	1.02
Total Responses	297



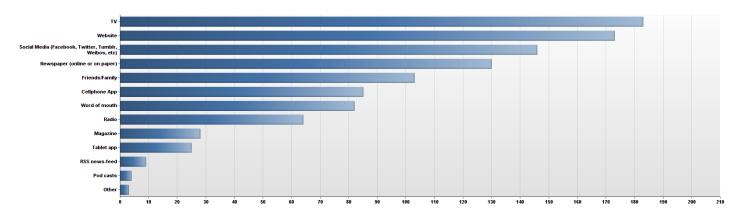
Other, please specify
I'm thinking about majoring in Journalism
part of accelerated program
Personal interest
Is required by the social studies education program
minor
Journalism minor
I thought it would be interesting class.
To see if I'm interested in possibly having journalism as a minor
I'd like to broaden my understanding of the news and the media.
To dissect news articles more effectively
journalism minor
Personal interest
I wanted to try it out!
seemed interesting
I would like to evaluate journalism more critically
For Accelerated Program
I am VERY passionate about studying "false" statistics (esp. ones reported in the media)
improve writing skills
Interested in the subject.
To learn balanced perspective when watching media
I may switch my major to Journalism
Journalism has always sort of interested me
It was the only interesting class in the DEC that I met the requirements for.
I am genuinely interested in becoming better informed about the news and politics.
To understand journalism intel
To prepare for dental school

I'm a spontaneous individual				
I am considering taking the major in Journalism				
I want to learn more about journalism. And I believe I would be a better understandable person when I consume news in	future			
Seemed interesting				
I'm a free spirit				
advisor				
Statistic	Value			
Min Value	1			
Max Value	7			

 $5. \$ If you answered in the question above that you agree or strongly agree that the new s media includes too much bad news, choose all the reasons below that you believe explain that.

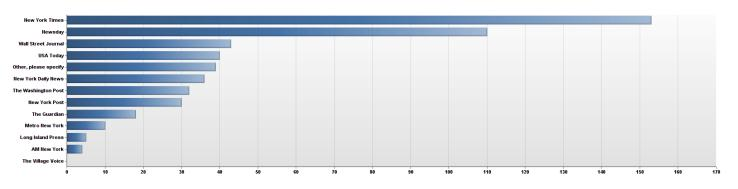


#	Answer	Bar	Response 🔺	%
4	The audience is naturally drawn to tragedy		105	57%
2	Bad news improves ratings and profits		97	53%
3	Good news isn't as interesting. It's easy.		74	40%
1	To incite fear		63	34%
5	To influence political races		38	21%
7	It's the proper presentation of reality		36	20%
6	Bad news is the most important news		34	19%
9	Other, please specify	-	9	5%
8	That is the new s media's job don't know	-	9	5%
Statist	Statistic		Value	
Min Value			1	
Max Value 9		9		
Total Responses 183			183	



#	Answer	Bar	Response	%	
1	Newspaper (online or on paper)		130	43%	
2	TV		183	61%	
3	Radio		64	21%	
4	Website		173	58%	
5	Friends/Family		103	34%	
6	Cellphone App		85	28%	
7	Tablet app		25	8%	
8	Magazine		28	9%	
9	Word of mouth		82	27%	
10	Pod casis		4	1%	
11	RSS news-feed		9	3%	
12	Social Media (Facebook, Twitter, Tumblr, Weibos, etc)		146	49%	
13	Other		3	1%	
Other					
fox news , ha	fox news, hannity				

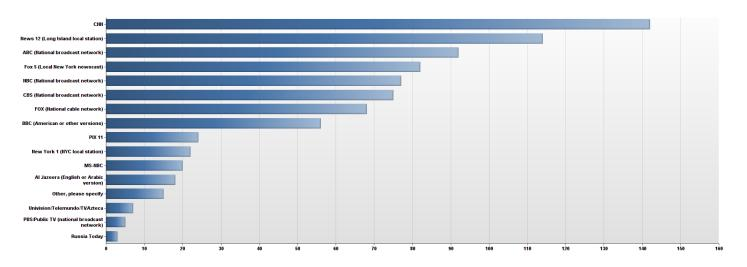
Youtube talk show



	Answer	Bar	Response	
1	AM New York		4	2%
2	The Guardian		18	7%
3	Long Island Press		5	2%
4	Metro New York		10	4%
5	Newsday		110	43%
6	New York Daily News		36	14%
7	New York Post		30	12%
8	New York Times		153	60%
9	USA Today		40	16%
10	The Village Voice		0	0%
11	Wall Street Journal		43	17%
12	The Washington Post		32	13%
13	Other, please specify		39	15%

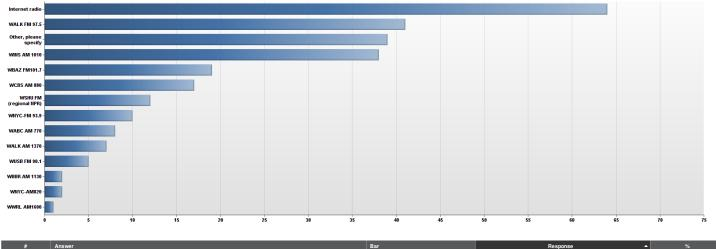
Other, please specify

None
Milwaukee Journal Sentinel
The Sag Harbor Express
BBC News
hartford courant
The Associated Press
BBC
Huffington post, news outlets linked from reddit
Korean news
Korean newspapers
Poughkeepsie Journal
Investor business daily
none
Al Jazeera
Huffington Post and VICE
Staten Island Advance
Korean News
yahoo news
Sydney Morning Herald
korean newspapers
Times Herald Record
I usually read the local news in Chinese online.
el tiempo
Journal News
None
Sort of all of them considering Reddit compiles them
Salt Lake Tribune, Deseret News
online
playboy
Florida Today
I dont read the newspaper
Business Insider
bbc
none
none regularly
no
Don't read much
Time Magaize
None



#	Answer	Bar	Response	%			
1	ABC (National broadcast network)		92	33%			
2	Al Jazeera (English or Arabic version)	-	18	6%			
3	BBC (American or other versions)		56	20%			
4	CBS (National broadcast network)		75	27%			
5	CNN		142	51%			
6	FOX (National cable network)		68	24%			
7	Fox 5 (Local New York newscast)		82	29%			
8	MS-NBC	-	20	7%			
9	NBC (National broadcast network)		77	28%			
10	News 12 (Long Island local station)		114	41%			
11	New York 1 (NYC local station)		22	8%			
12	PBS/Public TV (national broadcast network)		5	2%			
13	PIX 11	-	24	9%			
14	Russia Today		3	1%			
15	Univision/Telemundo/TVAzteca	•	7	3%			
16	Other, please specify		15	5%			
Other, please	Other, please specify						
I don't use tele	vision for news unless it catches my eye						
cctv							
The Daily Sho	w						
ESPN							
I dont have a 1	v						
Korean News							
Comedy Cent	al						
Daily Show							
I seldom watch news on TV							
None							
none							
I don't watch T	I don't watch TV.						
Nene							

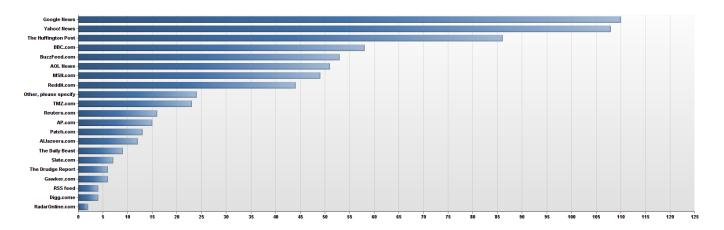
None Comedy Central None



#	Answer	Bar	Response 🔺	%
13	Internet radio		64	31%
8	WALK FM 97.5		41	20%
14	Other, please specify		39	19%
5	WINS AM 1010		38	18%
9	WBAZ FM101.7	-	19	9%
4	WCBS AM 880	-	17	8%
11	WSHU FM (regional NPR)	-	12	6%
10	WNYC-FM 93.9	-	10	5%
1	WABC AM 770	-	8	4%
2	WALK AM 1370	-	7	3%
12	WUSB FM 90.1	•	5	2%
3	WBBR AM 1130		2	1%
6	WNYC-AM820		2	1%
7	WWRL AM1600		1	0%
Other, please spe	scify			
None				
92.3				
I do not use the rad	dio for news			
102.7, 104.3				
NPR 89.9				
Fox News XM Rad	lio			
FM 98.3				

None			
I rarely listen to radio.			
none			
I don't listen radio			
none			
John Bachaelor			
Sirius satellite radio			
no radio			
My Country 96.1			
I don't listen to the radio			
I do not utilize the radio for news.			
None			
I seldom listen to radio.			
WHTZ FM 100.3			
98.3			
NPR			
Hot 97 FM 97.1			
NPR sometimes			
none			
N/A			
none			
I don't listen to radio stations.			
None			
sirius satellite radio			
none			
none			
Don't really listen to radio .			
no			
none			

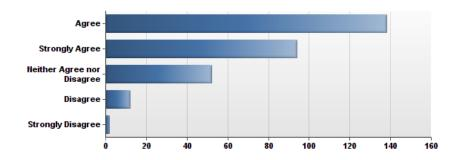
None R&B RADIO STATIONS



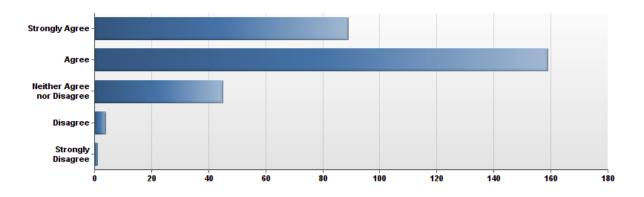
#	Answer	Bar	Response	%
10	Google News		110	40%
19	Yahoo! News		108	39%
11	The Huffington Post		86	31%
4	BBC.com		58	21%
5	BuzzFeed.com		53	19%
2	AOL News		51	18%
12	MSN.com		49	18%
16	Reddit.com		44	16%
21	Other, please specify	-	24	9%
18	TMZ.com		23	8%
15	Reuters.com	-	16	6%
3	AP.com	-	15	5%
13	Patch.com	-	13	5%
1	AlJazeera.com		12	4%
6	The Daily Beast	•	9	3%
17	Slate.com		7	3%
8	The Drudge Report	- -	6	2%
9	Gawker.com	•	6	2%
20	RSS feed		4	1%
7	Digg.come		4	1%
14	RadarOnline.com		2	1%
Other, please specify				
NYTIMES.COM				

Other, please specify
NYTIMES.COM
cnn, ny times
www.naver.com
I google for what ever interest me
dailydot.com
cnn.com
cnn
VICE
tumbir.com
Some Chinese website such as sina, souhu, and wangyi.
Russia Today
http://www.eltiempo.com
international portal sites
None
verizon.com
CNN
brazzer
NA
New York Times
facebook
Fox News
nfl.com
no
Worldstar

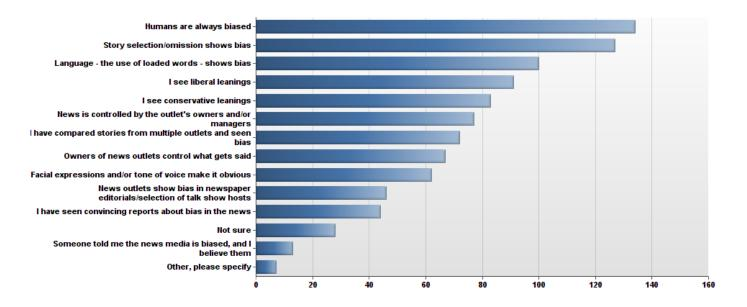
 $11. \ \ \, {\rm Rate \ your \ opinion \ of \ the \ following \ statement: "It \ is \ important \ to \ keep \ up \ with \ the \ news \ every \ day."$



#	Answer	Bar	Response	%
1	Strongly Agree		94	32%
2	Agree		138	46%
3	Neither Agree nor Disagree		52	17%
4	Disagree	-	12	4%
5	Strongly Disagree		2	1%
	Total		298	



#	Answer	Bar	Response 🔺	%
2	Agree		159	53%
1	Strongly Agree		89	30%
3	Neither Agree nor Disagree		45	15%
4	Disagree	•	4	1%
5	Strongly Disagree		1	0%
	Total		298	



#	Answer	Bar	Response 🔺	%
4	Humans are always biased		134	45%
6	Story selection/omission shows bias		127	43%
10	Language - the use of loaded words - shows bias		100	34%
1	I see liberal leanings		91	31%
2	I see conservative leanings		83	28%
8	News is controlled by the outlet's owners and/or managers		77	26%
11	I have compared stories from multiple outlets and seen bias		72	24%
9	Owners of news outlets control what gets said		67	23%
5	Facial expressions and/or tone of voice make it obvious		62	21%
7	News outlets show bias in newspaper editorials/selection of talk show hosts		46	15%
3	I have seen convincing reports about bias in the news		44	15%
13	Not sure		28	9%
12	Someone told me the news media is biased, and I believe them	•	13	4%
14	Other, please specify	•	7	2%

Other, please specify

The Daily Show's way of poking fun of media bias in their fake news stories

common sense

Watched 'The Newsroom'

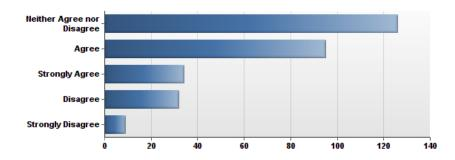
Ignore it

I tend to remain skeptical, not necessarily of journalists themselves, (though for many it is hard to overcome personal bias) but of the companies for whom they work. A company which sells news in any capacity must be beholden to its revenue stream. Without ratings or site traffic etc., a news outlet will fail to sell necessary advertising which keeps it profitable. Consequently, news as reported can be slanted, omitted or doctored to try to appeal to the public, and is therefore at risk of bias.

common sense

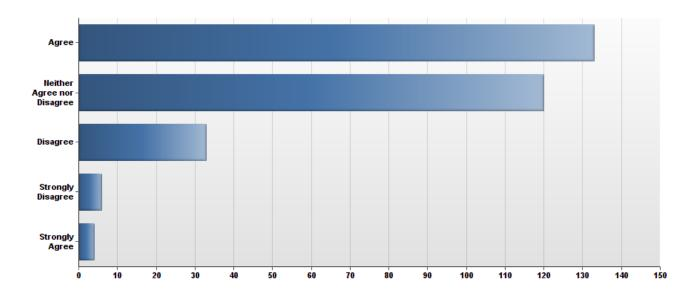
Statistic	Value
Min Value	1
Max Value	14
Total Responses	297

14. Rate the following statement: "The news media presents too much trivial news."



#	Answer	Bar	Response 🔻	%
1	Strongly Disagree	•	9	3%
2	Disagree		32	11%
5	Strongly Agree		34	11%
4	Agree		95	32%
3	Neither Agree nor Disagree		126	43%
	Total		296	

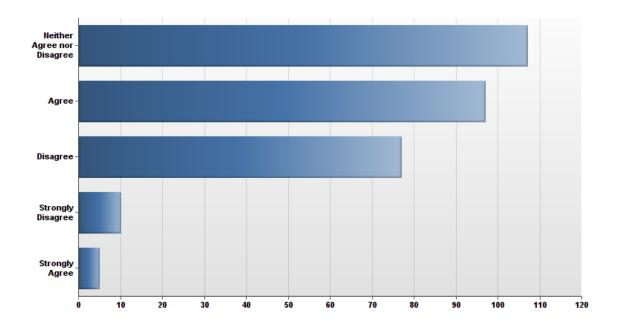
Statistic	Value
Min Value	1
Max Value	5
Mean	3.38
Variance	0.87
Standard Deviation	0.93
Total Responses	296



#	Answer	Bar	Response	%
1	Strongly Disagree	•	6	2%
2	Disagree		33	11%
3	Neither Agree nor Disagree		120	41%
4	Agree		133	45%
5	Strongly Agree		4	1%
	Total		296	

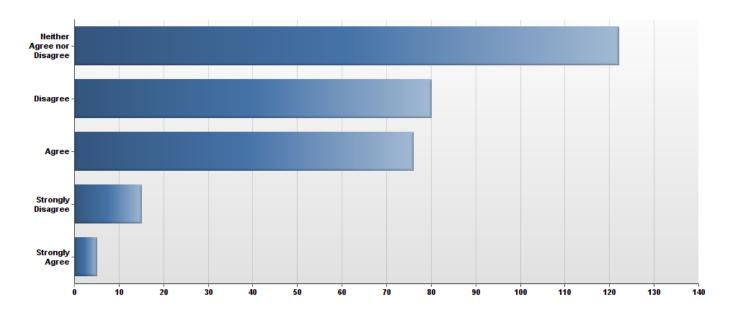
Statistic	Value
Min Value	1
Max Value	5
Mean	3.32
Variance	0.59
Standard Deviation	0.77
Total Responses	296

$16. \ \ {\rm Rate \ this \ statement: "I \ generally \ feel \ I \ get \ accurate \ and \ reliable \ information \ from \ television \ news."}$



#	Answer	Bar	Response	%
1	Strongly Disagree	-	10	3%
2	Disagree		77	26%
3	Neither Agree nor Disagree		107	36%
4	Agree		97	33%
5	Strongly Agree	•	5	2%
	Total		296	

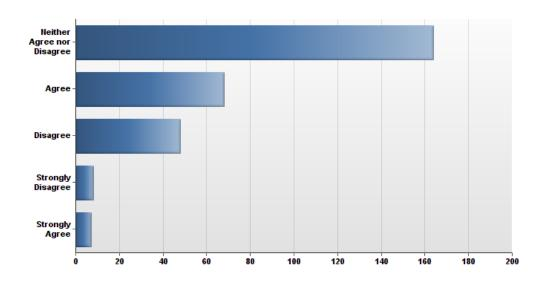
Statistic	Value
Min Value	1
Max Value	5
Mean	3.03
Variance	0.79
Standard Deviation	0.89
Total Responses	296



#	Answer	Bar	Response	%
1	Strongly Disagree		15	5%
2	Disagree		80	27%
3	Neither Agree nor Disagree		122	41%
4	Agree		76	26%
5	Strongly Agree		5	2%
	Total		298	

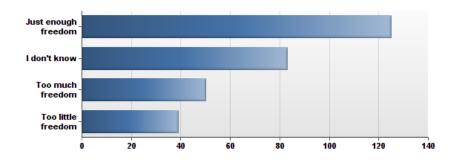
Statistic	Value
Min Value	1
Max Value	5
Mean	2.92
Variance	0.79
Standard Deviation	0.89
Total Responses	298

 $18. \ \ {\rm Rate \ this \ statement: "I \ generally \ feel \ I \ get \ accurate \ and \ reliable \ information \ from \ radio \ news \ outlets."}$



#	Answer	Bar	Response	%
1	Strongly Disagree	•	8	3%
2	Disagree		48	16%
3	Neither Agree nor Disagree		164	56%
4	Agree		68	23%
5	Strongly Agree	•	7	2%
	Total		295	

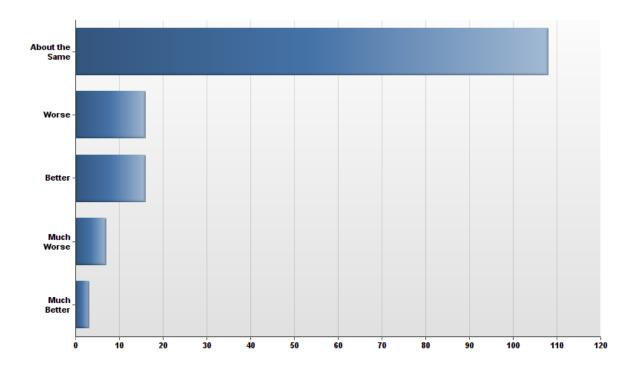
Statistic	Value
Min Value	1
Max Value	5
Mean	3.06
Variance	0.59
Standard Deviation	0.77
Total Responses	295



#	Answer	Bar	Response	%
1	Too little freedom		39	13%
2	Just enough freedom		125	42%
3	Too much freedom		50	17%
4	l don't know		83	28%
	Total		297	
Statistic	Statistic		Value	
Min Value		1		
Max Value			4	
Mean			2.60	
Variance	Variance		1.07	
Standard I	Standard Deviation		1.03	
Total Resp	Total Responses		297	

#	Answer	Bar	Response	%
1	Yes		133	45%
2	No		165	55%
	Total		298	
Statistic	Statistic		Va	lue
Min Value			1	
Max Value			2	
Mean		1	55	
Variance	Variance		0	.25
Standard Dev	Standard Deviation		0	50
Total Respon	ses		2	98

 $\label{eq:21.1} \textbf{If you answered yes to the above question, how did the experience affect your opinion of the news media?}$



#	Answer	Bar	Response	%
1	Much Better	•	3	2%
2	Better		16	11%
3	About the Same		108	72%
4	Worse		16	11%
5	Much Worse	-	7	5%
	Total		150	

Statistic	Value
Min Value	1
Max Value	5
Mean	3.05
Variance	0.48
Standard Deviation	0.69
Total Responses	150

185	
180 -	
175 -	
170 -	
165 -	
160 -	
155 -	
150 -	
145 -	
I	
140 -	
135 -	
130 -	
125 -	
120 -	
115 -	
110 -	
105 -	
100 -	
95 -	
90 -	
85 -	
80 -	
75 -	
70 -	
65 -	
60 -	
55 -	
50 -	
45 -	
40 -	
35 -	
30 -	
25 -	
20 -	
15 -	
10 -	
5-	
0-2	respecting an establishment of religion, "respecting an establishment of religion, " respecting an establishment of religion, I don't know

an respecting an establishment of religion, are specting an establishment of religion, or prohibiting the right of the people to keep paceably to assemble, and to petition the Government for a redress of grievances."

1

2

3

4

Total Responses

or prohibiting the free exercise thereof; or abridging the freedom of speech, or of the press; or the right of the people peaceably to assemble, and to petition the Government for a redress of grievances."

Answer Bar Response "... respecting an establishment of religion, or prohibiting the right of the people to keep and bear Arms; or the right of the people peaceably to assemble, and to petition the Government for a redress of grievances." 20 7% "...respecting an establishment of religion, or prohibiting the free exercise thereof; or abridging the freedom of speech, or of the press; and in all criminal prosecutions, the accused shall enjoy the right to a speedy public trial." 27 9% "... respecting an establishment of religion, or prohibiting the free exercise thereof; or abridging the freedom of speech, or of the press; or the right of the people peaceably to assemble, and to petition the Government for a redress of grievances." 165 56% I don't know 82 28% Total 294 Statistic Value Min Value 1 Max Value 4 Mean 3.05 Variance 0.64 Standard Deviation 0.80

294

23. California, Connecticut, Delaware, Iowa, Maine, Maryland, Massachusetts, Minnesota, New Hampshire, New Jersey, New Mexico, New York, Rhode Island, Washington and Vermont and are all states that currently...

#	Answer	Bar	Response	%
1	have a minimum wage above the national minimum		78	26%
2	allow same-sex marriage		203	69%
3	have the largest Asian populations		8	3%
4	allow the recreational use of marijuana		6	2%
	Total		295	
Statis	SIIC		Value	
Min Va	alue		1	
Max V	alue		4	
Mean			1.80	
Variar	Variance		0.34	
Stand	Standard Deviation		0.58	
Total I	Responses		295	

24. Which one is a US senator from Florida?

#	Answer	Bar	Response	%
1	Marco Rubio		202	70%
2	Ray Suarez		27	9%
3	Julian Castro		28	10%
4	Jorge Ramos		32	11%
	Total		289	
Statistic			Valu	e
Min Value			1	
Max Value				
Max value			4	
Mean			4	2
Mean	eviation		1.62)

$\label{eq:25.} \ensuremath{\text{Which}}\xspace \ensuremath{\mathsf{best}}\xspace \ensuremath{\mathsf{describes}}\xspace \ensuremath{\mathsf{thermalise}}\xspace \$

#	Answer	Bar	Response	%
1	more men than women are graduating		38	13%
2	more women than men are graduating		188	64%
3	equal numbers of men and women are graduating		54	18%
7	Samon Fish		15	5%
	Total		295	
Statis	Statistic		Value	
Min V	alue		1	

Max Value	7
Mean	2.31
Variance	1.49
Standard Deviation	1.22
Total Responses	295

 $\label{eq:26.2} \textbf{About what percentage of seats in the U.S. Congress are currently held by women?}$

#	Answer	Bar	Response	%
1	about 20%		165	57%
2	about 30%		101	35%
3	about 40%	-	19	7%
4	about 50%		6	2%
	Total		291	

Statistic	Value
Min Value	1
Max Value	4
Mean	1.54
Variance	0.50
Standard Deviation	0.71
Total Responses	291

27. What is Google Glass?

#	Answer	Bar	Response	%	
1	A social networking site		38	13%	
2	An automobile windshield that displays a car's speed		3	1%	
3	A computer that you can wear		241	82%	
4	A 3-D home television	-	12	4%	
	Total		294		
Stati	stic		Value		
Min V	alue		1		
Max \	Max Value		4		
Mean	Mean		2.77		
Variance			0.52		
Stand	ard Deviation		0.72		
Total	Responses		294		

#	Answer	Bar	Response	%
1	Antonin Scalia		47	17%
2	Anthony Kennedy		120	43%
3	Clarence Thomas		68	24%
4	Ruth Bader Ginsburg		47	17%
	Total		282	

Statistic	Value
Min Value	1
Max Value	4
Mean	2.41
Variance	0.91
Standard Deviation	0.95
Total Responses	282

$29. \ \ \, \text{What does the term ``Common Core'' refer to?}$

#	Answer	Bar		Response	%
1	The military's code of conduct			31	11%
2	Abdominal exercises			6	2%
3	A newly developed microprocessor	-		12	4%
4	School curriculum standards for language and math			243	83%
	Total			292	
Statis	stic			Value	
Min V	alue		1		
Max V	/alue		4		
Mean	Mean		3.60		
Varia	Variance		0.92		
Stand	Standard Deviation			0.96	
Total	Total Responses			292	

$\textbf{30.} \quad \textbf{What kind of policy is the U.S. Federal Reserve primarily responsible for?}$

#	Answer	Bar	Response	%
1	Energy policy	•	9	3%
2	Monetary policy		213	73%
3	Tax policy		61	21%
4	Trade policy		9	3%
	Total		292	
Statistic			Value	
Min Value			1	

Min Value	1
Max Value	4
Mean	2.24
Variance	0.31
Standard Deviation	0.55
Total Responses	292